

EHRA Non-Faculty Performance Guide

STAKES

Succeeding through Teamwork, Active feedback, Knowledge transfer, and Support

This document will give you guidance on the EHRA Performance process including the performance cycle and annual performance review process.

The STAKES performance management program should be the starting point to engaging, developing, and retaining our employees.





Table of Contents

Section I: Introduction & Timeline	3
About NinerTalent STAKES	3
STAKES Detailed Timeline	4
Overview of STAKES Performance Processes	6
Part I: Performance Planning	6
Part II: Off-Cycle Reviews	6
Part III: Annual Performance Appraisal	7
Section II: Navigating NinerTalent (HRMS) Performance Module	8
Getting Started	3
Searching and Dashboard	C
Section III: Calibration	12
Calibration Sessions	12
Section IV: Goals & Scoring	13
Institutional Goals	13
Goals & Objectives	13
Professional Development Activities	18
Assigning a Score	20
Reviewer Bias	22
Section V: Talent Conversations (Off-Cycle & Annual Review)	23
Performance Review Narrative	23
Effective Talent Conversations	22
Overview	28
Support Services & Resources	30
Contact Us	21

Section I: Introduction & Timeline

About NinerTalent STAKES

Our program NinerTalent S.T.A.K.E.S - <u>S</u>ucceeding through <u>T</u>eamwork, <u>A</u>ctive Feedback, <u>K</u>nowledge transfer, <u>E</u>ngagement, and <u>S</u>upport – is UNC Charlotte's performance management program. The program provides tools and resources to assist in setting meaningful performance goals, promote more ongoing, two-way communication regarding these goals, and evaluate performance fairly and consistently across organizational units. In addition, it seeks to ensure that the <u>EHRA Performance Appraisal Policy</u> is implemented properly.



Highlights of the Program

- It is future-focused to foster strategic thinking, planning, and achievement.
- It features a contemporary design including both goals & objectives and institutional goals.
- It is designed to clearly align and connect employees with UNCC's Strategic Plan.
- It promotes regular performance and talent conversations to encourage engagement with a goal of developing great employees and retaining them.

What will this Performance Guide cover?

- Detailed timelines of the cycle
- An overview of NinerTalent STAKES
 Performance Processes
- Instructions on how to use the NinerTalent (HRMS) Performance module
- Information on calibration sessions
- Helpful tips for avoiding rater bias
- How to assign a final rating/score

- How to discuss Institutional Goals
- How to define Goals & Objectives
- How to create a Professional Development Activities
- How to write a performance review narrative
- Guidance for effective talent conversations
- Suggestions for forward thinking and planning
- Links to support services and other resources

NinerTalent STAKES performance management is the starting point to engaging, developing, and retaining our employees. It is a process - not an event.

STAKES Detailed Timeline

The STAKES cycle for EHRA Non-Faculty employees is from **July 1 to June 30** of each year.

Talent Conversation #1 (Required)

June - July

This talent conversation will mark the end of one cycle and the beginning of the next. During this talent conversation, you will:

- Conduct the Annual Performance Appraisal for the previous cycle.
- Begin discussing the Goals & Objectives and Professional Development Activities for the new performance cycle.
- Schedule quarterly talent conversations for rest of the cycle.

During this part of the cycle, supervisors should also:

- Obtain the appropriate "acknowledgements" through NinerTalent (HRMS) for the Annual Performance Appraisal.
- Employees should have an acknowledged Annual Performance Appraisal in NinerTalent (HRMS) no later than **July 31** so Human Resources can submit the file to University of North Carolina System Office.

You may have two separate conversations if desired. One for the Annual Appraisal and one for the Goals & Objectives.

Talent Conversation #2

September - October

Three-months into the cycle the employee's "Goals & Objectives" for this performance cycle should have been clearly defined and communicated to the employee. If the goals have been communicated, use the first talent conversation of the performance cycle to answer questions about the goals or expectations. Review goals, assess progress, and, as applicable, clarify or redefine expectations for the remainder of the cycle.

Talent Conversation #3 (Recommended for all)

December-January

This is the six-month talent conversation (or mid-cycle review) of the performance cycle. Let your employee know how their performance would be rated half-way through the cycle. Use this time to have an open, honest, and forward-thinking conversation with your employee. Review goals, assess progress, and, as applicable, clarify or redefine expectations for the remainder of the cycle.

Talent Conversation #4 (Recommended) *

March-April

This is the nine-month (optional) talent conversation of the performance cycle. Use this time to have an open, honest, and forward-thinking conversation with your employee about their performance. Review goals, assess progress, and, as applicable, clarify or redefine expectations for the remainder of the cycle.

NinerTalent STAKES Cycle EHRA-NF Performance Timeline

End Cycle June 30

End of Current Perf Cycle – Review employee's selfappraisal and begin assessing performance.

Start Cycle July 1

Start of New Cycle -Begin determining the Goals & Objectives for the new performance cycle.

Employee Self-Appraisals Begin for EHRA Non-Faculty May 1

EHRA NF Evaluations Due July 31

TALENT CONVERSATION #4

March-April

Conduct nine-month follow-up to discuss goals, assess progress and resources, and, if needed, clarify or redefine expectations for remainder of cycle.

TALENT CONVERSATION #2

September-October

Goals & Objectives should have been established and communicated to the employee. Answer questions regarding goals & expectations and assess progress.

Interim Appraisal Completed by January 31

Interim/Mid-Cycle Review

Niner Talent STAKES ACTIVE TO BE STAKES OF THE STAKES OF T

December-January

Conduct six-month follow-up to discuss goals, assess progress and resources, and, if needed, clarify or redefine expectations for remainder of cycle

Overview of STAKES Performance Processes

UNC Charlotte's STAKES performance processes can be broken into three main sections:

- ⇒ **Part 1:** Performance Planning
- ⇒ **Part 2:** Off-Cycle Reviews
- ⇒ **Part 3:** Annual Performance Appraisal

Part I: Performance Planning

Performance planning is when employee goals and expectations should be discussed and agreed upon by the supervisor and employee within the first 60 days of the new cycle. While it is not required that a plan be documented, it is recommended as those goals and expectations should be used when assessing the employee's performance during the annual appraisal process at the end of the cycle. And, more importantly it informs our employees of their expectations for the year. Employees should be informed of the following performance expectations, (1) Institutional Goals, (2) Goals & Objectives, and (3) Professional Development Activities.

(1) Institutional Goals

The University of North Carolina System Office has established six institutional goals for all university employees. The institutional goals provide a comprehensive appraisal platform that covers every aspect of an employee's performance in his or her role.

(2) Goals & Objectives

A description of goals and objectives the employee is expected to meet this performance cycle. Unlike the institutional goals, the goals & objectives are NOT intended to cover all aspects of an employees work product. Instead, these goals should focus on factors such as key results, outcomes, and/or deliverables.

(3) Professional Development Activities

Supervisors and employees should determine specific opportunities for professional and personal development and growth. The development plan should be in alignment with an individual's role, needs, and career aspirations. Further details on professional development planning can be found <a href="https://example.com/here.com/h

Part II: Off-Cycle Reviews

Supervisors should meet with each employee periodically to review goals, assess progress, and, as applicable, clarify or redefine expectations for the remainder of the cycle. These conversations are not required for EHRA-NF employees, but are recommended for all employees.

Further details on off-cycle reviews and talent conversations can be found here.

Part III: Annual Performance Appraisal

The Annual Performance Appraisal should be completed by the supervisor (in collaboration with the employee) within the final 60 days of the performance cycle. Upon review and completion, the annual performance appraisal must be acknowledged in NinerTalent (HRMS) by employee. If your department requires "Next-Level Supervisor" sign-off on appraisals, it will have to be done outside of the system. The appraisal in NinerTalent is comprised of two key parts, (1) ratings, and (2) supervisor comments.

(1) Ratings

Supervisors will use a 3-point scale to assign a rating to each of the employee's goals and their final overall rating. The ratings equate to three scoring categories - Exceeding Expectations, Meeting Expectations, or Not Meeting Expectations. Find more on rating here.

The supervisor will choose the final overall rating for the employee. However, and employee with any rating of a "1" or "2" on their appraisal cannot receive an overall rating of a "6" or "7".

- 1 = Not Meeting Expectations
- 2 = Meeting Expectations
- 3 = Exceeding Expectations

(2) Supervisor Comments

Supervisors should use this space as an opportunity to document an employee's progress, achievements and challenges.

- Institutional Goals You are not required to comment in the institutional goals section.
- Goals & Objectives (**required**) You are required to document the Goals & Objectives established for the employee this cycle. You can choose to also comment on the employee's performance when trying to meet these goals in the same comment box if desired.
- Overall Comments (**required**) A summary of the employee's observed performance during the cycle, including outcomes related to assigned goals and objectives is required. You may also attach PDF document with this information in lieu of typing it in the comments box or add additional documents to support your comments.

<u>Click here</u> for suggestions on developing and writing the comments narrative. Further details on how to complete the annual performance appraisal, in NinerTalent can be found in the NinerTalent (HRMS) User Guides.

Section II: Navigating NinerTalent (HRMS) Performance Module

Getting Started

NinerTalent is UNC Charlotte's Human Resources Management System (HRMS) for Employees and Hiring Managers. It is used to initiate job recruitments, staff reclassifications, position description updates, and to maintain yearly performance plan and appraisal information. The type of NinerTalent access you have is determined by your position and may be requested through your supervisor or the Business Officer in your college/division by filling out the <u>NinerTalent User Group Request form</u>. For information on getting started in NinerTalent please review the <u>User Guides</u> on the NinerTalent website.

Logging in and Accessing the Employee Portal

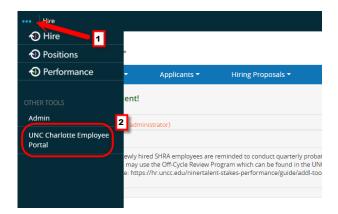
Log into NinerTalent (using your Ninernet credentials) by going to https://jobs.charlotte.edu/hr.



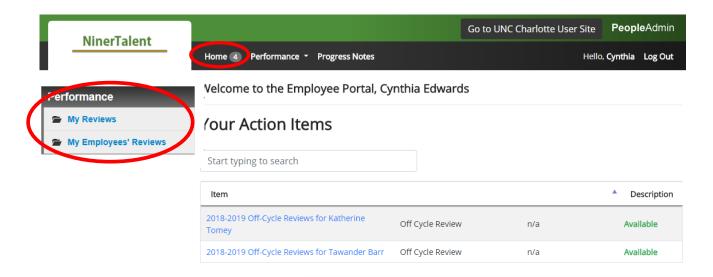


Once logged in, click the '...' in the left hand corner to initiate the dropdown and click 'UNC Charlotte

Employee Portal'.



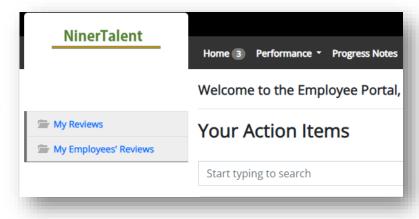
"Your Action Items" will appear and list all of items that require your attention. Pay attention to the due dates to know when items need to be acted on. Click 'Home' to get back to 'Your Action Items'.



Searching and Dashboard

(video available)

You can search for reviews by going to the "Performance" menu at the top left of your screen. Once you have selected the type of review you would like to search, the search options will appear.

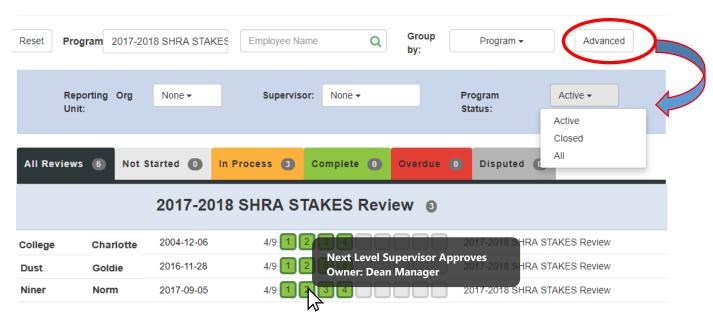


My Employees' Reviews (Reviews Dashboard)

When the screen below appears, it will automatically show you the current active performance cycle programs which are open. (If you notice any discrepancies, call Ext. 7-0660 or email nt-stakes@charlotte.edu.)

Use the filter bar at the top of the navigation screen to sort your information. The 'Advanced' filter button gives you more sort options including 'Program Status'. By setting the 'Program Status' to 'Closed', you will be able to access past performance programs which will contain records such as performance plans and evaluations.

Reviews Dashboard



You can also get a quick look at a specific process name and owner by hovering over the colored step blocks. Use the following key to identify the tasks status.



Select the desired employee for the particular program to access the "Overview" screen.

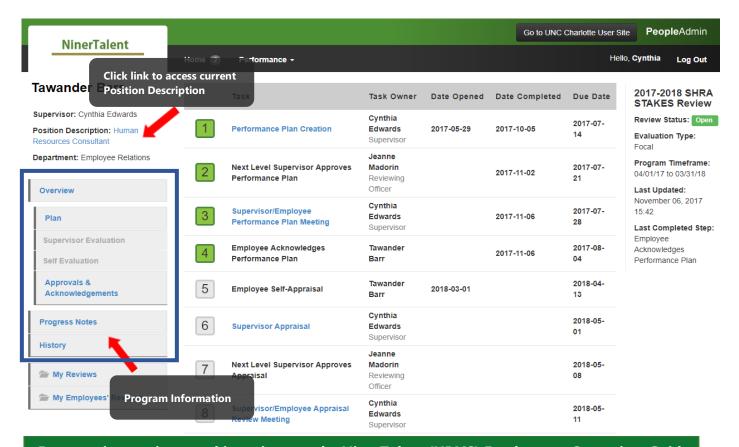


This screen is where you will be able to access the performance records and history. "Overview" screen will show you all of the performance tasks that will or have occurred this cycle, the task owner, the date the tasked opened, the date the owner completed the task, and the due date of each task. The tasks for which you are the owner are in blue. Use the following key to identify the tasks status.

The **"Overview"** screen will show you all of the performance tasks that have or will occurred this cycle. The tasks for which you are the owner are in blue.

On the left side of the screen you can access any completed or open performance actions or tools. Click the link to access the desire document.

You can also find your employee's current job description by clicking the job title, under the employee's name, in the top left corner of the screen. (See arrow)



For more instructions on this topic go to the NinerTalent (HRMS) Employee or Supervisor Guide

Section III: Calibration

Calibration Sessions

A calibration session is a communication process in which peer supervisors within a defined organizational unit establish goals and metrics to ensure consistent application of performance expectations and ratings <u>across similar positions</u>. Calibration sessions don't need to be a standalone process; we recommend adding them as an agenda item during already-scheduled leadership meetings.

For more detailed information read <u>A Simple Approach to Calibration</u>. Insert "EHRA NF" where it says "SHRA".

Who participates in a Calibration Session?

Peer supervisors and their managers within an organizational work unit should participate in each calibration session. These groups may request calibration assistance from other management or Human Resources staff.

When should we hold Calibration Sessions?

We recommend holding at least one calibration session prior to the annual appraisals. Supervisors may consider holding additional calibration sessions throughout the performance cycle to share and discuss progress, successes and setbacks, and make any necessary changes or improvements.

What should we discuss in a Calibration Session?

It is important to discuss ratings and performance over the previous cycle and goal setting and expectations for the upcoming cycle.

- 1. Rating-Setting
 - Discuss and compare employee performance and progress over the past cycle. We also recommend determining appropriate and fair rating criteria within units and establishing consistent practices for conducting crucial conversations and writing performance reviews.
- 2. Goal-Setting

Discuss the application of institutional goals to employees, including defining what merits an "exceeds expectations" rating for each. Leadership will also discuss individual goals, which may include developing a unit or position-wide individual goal for the upcoming cycle. Additionally, we recommend revisiting what worked well in past cycles and what needs tweaking.

Why do we have Calibration Sessions?

Things can get "out of whack" for a number of reasons, including changes in budget, staffing, resources, technology, and even management priorities. These changes might affect organizational structure, an employee's position design, performance expectations, and/or job duties. Calibration sessions offer units the chance to align performance expectations and ratings with current business needs.

Calibration sessions serve many purposes, including establishing clear, coordinated and consistent rating practices among supervisors and managers. This will result in fair and accurate performance appraisals for each cycle, and encourage continuous improvement and progress for all employees.

Section IV: Goals & Scoring

Institutional Goals

The institutional goals have been developed as standing performance and behavioral expectations that apply to all employees, to cover the entire scope of an employees' performance in his or her role.

⇒ EHRA Institutional Goals (Note. Same as SHRA)

The institutional goals are there to set standard expectations for all employees regarding their overall performance and is also a guide to assist supervisors in rating employee performance objectively during the annual appraisal process.

Each institutional goal has been defined by four subcategories. A chart breaking down these categories words can be found in the <u>EHRA Institutional Goals Guide</u>. The first page of the guide gives the abridged version of the goal at the "meeting expectations" level and the subsequent pages give an indepth definition of each goal and what not meeting, meeting, and exceeding expectations looks like.

Goals & Objectives

It is recommended that each employee have at least three "goals & objectives". Unlike the institutional goals, goals & objectives are NOT intended to cover all aspects of an employee's work product. Instead, these goals will focus on factors such as key results, outcomes, and/or deliverables.

You will be required to give a description of the goals & objectives on the annual performance appraisal. So, it is recommended that you document these goals at the beginning of the performance cycle when you discuss them with your employee.

There is not one specific way to write the goals & objectives. Instead, the development of individual goals is a flexible process that allows the goals to be tailored to each employee and his or her role. As a supervisor, you are encouraged to work with your employee to discuss and determine his or her goals & objectives for the upcoming cycle.

Review the following Goal Writing Information to assist you with this process.

Ways to Write Goals & Objectives

There are countless ways to create the goals & objectives. We are going to offer two possible perspectives that you may consider using as you and your employee develop these goals: (1) the SCOPE perspective, and (2) the FUNCTION perspective.

SCOPE

You may consider developing an employee's goals based on various levels or scopes. This method balances "big picture" goals that connect an employee with university or division initiatives with employee-specific goals that pertain uniquely to an employee's distinct role or responsibilities. This perspective telescopes from division-wide goals, down to work-unit or job-class goals, and further to employee-specific goals, allowing your employee to set goals at each level of the organization.

Division-Wide Goals

- Are often tied to university or division strategic goals or initiatives
- May have some variation based on employee roles

Departmental / Work-Unit Goals

- Goals to improve/sustain work product or team dynamics
- Goals relevant to a particular type of work or team needs

Employee / Position-Specific Goals

- Specific to the regular duties of the employee
- Specific to the development of the employee (i.e. a "stretch" goal)

FUNCTION

You may also consider developing an employee's goals based on various functions within his or her role. This perspective enables you and your employee to breakdown the elements of his or her role into different focus areas, highlighting key responsibilities or projects for the upcoming cycle. This may result in some overlap with elements of the institutional goals.

Critical-Function Goals

- Based on key deliverables that are essential to the position
- Often compliance-driven

Project-Oriented Goals

- Based on time-specific work in current cycle
- Based on unique projects for current cycle

Forward-Focused Goals

- Activity more aligned with university strategic goals
- Designed to move the organization forward in some way

SMARTER Goals

As you develop goals & objectives with your employee, follow the SMARTER model for the best results:

Specific – What needs to be accomplished? What are the outcomes?

Although specific tasks can be included in the description, the emphasis should be on the overall deliverable or end-product of the action. The specific details may come from your answers to the other SMARTER categories.

Measurable - What data can be used to define success?

How will you know that this has been accomplished? How can it be measured? You may be able to use quantitative metrics, such as customer satisfaction ratings or fund-raising target amounts, but there can also be qualitative outcomes, such as compliance requirements like established report formats or design specifications.

Achievable – Is this challenging, but realistic?

If a goal is too easy to achieve, then it may not be an effective goal. At the same time, the outcome should not be too difficult to achieve. It may help to think about what level of outcome would not be value-added (too small a stretch for the employee) and what would be unattainable (too big a stretch for the employee).

Relevant – Does this align with broader goals and/or needs?

A goal should be relevant to an employee and the university. Does the goal advance the vision and mission of UNCC and does it help the university maintain its standing on the campus and in the community? Relevant goals help employees keep focused on what's important.

Time-Bound – What are the deadlines/milestones?

Similar to the achievable aspect, is it reasonable that this goal be completed in this performance cycle? If so, what are the deadlines? What key milestones can be defined to measure progress along the way?

Expectations – *Is it ethical, exciting, and enjoyable?*

This is sometimes called the E3 factor. Is the goal ethical? Does the goal generate some excitement in the employee or work unit (which is an indicator that it may be a worthwhile goal or fulfilling to complete)? Is it enjoyable for the person(s) who has to accomplish it? Of course, developing all "fun" goals is not always possible. However, it can give the supervisor some awareness of how much additional support and encouragement might be needed to help the employee succeed.

Resources – What will be provided to assist this endeavor?

There are many great goals out there, but if employees don't have the resources they need to accomplish them, then they won't get very far. The outcomes of the goal need to be consistent with the resources available, and the employee may need guidance to know what tools and resources are available to them.

MATRIX

Combining the SCOPE and FUNCTION perspectives allows for nine different ways to establish goals:

Scope-Function Matrix	Critical Function	Project Oriented	Forward-Focused
Employee/ Job Class	✓	✓	
Department/ Work Unit		✓	
Division			✓

(ACTION) (NOUN) by (DATE) in order to (OUTPUT) For example: • Attend by and apply in order to • Execute by in order to	ording to Get You Started – Ind	ividual Goals
 Attend by and apply in order to Execute by in order to 	(ACTION) (NOUN) by (DATE) in order to (OUTPUT)
 Participate in#talent conversations by in order to 	Attend byExecute by	in order to

Sample Goals

The following are four samples of what an employee's goals may look like. Each goal description incorporates most elements of the SMARTER goal model, as well as establishes what actions meet goal expectations and what actions exceed goal expectations.

Your individual goals do not have to follow the exact format of the following examples; you are encouraged to develop and write individual goals based on the needs and role of each employee.

SAMPLE 1	Outreach Initiative
Description:	Perform at least two customized presentations (30-60 min) to another department/student group in order to increase visibility, awareness, and understanding of our department and best practices across campus. Presentations should be based on needs for those areas.
	Due prior to end of performance cycle (June 30)
	• Two presentations may have the same content. You can develop the materials independently, in conjunction with other department staff, or modify existing materials.
	Preferred audiences are employee teams, student groups, or organization-wide.
	Presentation feedback, anecdotal information, and direct observations will be received from participants and supervisors.
	Exceeding expectations may include presenting additional, different programs (different
	topics/audiences) within this cycle; creating significant, new training materials that can be used by
	other colleagues in order to keep the presentation progressing; and/or doing strategic follow-ups with participants to address specific concerns.

SAMPLE 2	New System Implementation & Expertise
Description:	Achieve proficiency in new office system/program by August 31 in order to provide appropriate consultation to supervisors and employees on required and preferred processes so that supervisors and employees can benefit from the new system/program and utilize it successfully.
	Be able to look at current system/program and provide useful and appropriate suggestions on transitioning smoothly to new system/program.
	Be able to review elements and submissions to the system/program to determine if they are appropriate, effective, and functioning.
	Be able to provide guidance on how to use the system/program. Exceeding expectations may include being able to provide ad hoc training to departments as requested on system or program-related topics; regularly using available toolkit resources in consultation; and/or drafting additional toolkit resources.

SAMPLE 3

Strategic Plan Implementation

Description:

Determine at least one element of the campus-wide strategic plan to which your role can contribute and support in order to help the university achieve its overall strategic goals.

- Determine the goal(s) you directly support and be prepared to discuss by second talent conversation
- Make consistent efforts to incorporate relevant elements of the strategic plan in your projects and programs this cycle
- Prepare to present and discuss your efforts, successes, and challenges regarding your contributions to the strategic plan at final talent conversation

Exceeding expectations may include collaborating with other colleagues or departments in your strategic efforts; finding ways to support more than one strategic plan; sharing and presenting your efforts to the entire staff/department; and/or being a champion and model of the university strategic plan for the department.

Professional Development Activities

Professional Development Activities can be extremely transformative, motivating, and impactful when done right. When planning these activities there should be a two-way conversation that considers an employee's goals and aspirations, and gives supervisors the chance to make an investment in the employee's future.

Learning Opportunities

The following is a list (not comprehensive) of available learning opportunities for you and your employees.

On Campus or at Home

Learning & Organizational

Development

- Instructor Lead
- Virtual-video/audio
- Resource Center

SkillPort (Supported by ITS)

- Books 24/7
- Videos
- On-line courses-technical or transferable skill development

Career Development Opportunities

- Staff Meeting Starters
- Retreats
- Coaching/Consulting

Off Campus

- <u>AMA</u> (American Management Assoc.)
- National Seminars Training
- <u>ASAP</u> (American Society of Admin Professionals)
- Trade Certifications
- Local/Regional/National Conferences
- Others...

Sample Professional Development Activities

Professional Development Activities

(See Section IV in Performance Guide)

At the beginning of the performance cycle, the supervisor should discuss development opportunities with the employee and list below any development activities established for the current cycle. Include resources that will be provided to the employee and indicate deadlines as needed. Progress under the career development plan should be discussed periodically during the cycle with the employee.

Considering the learning and career development opportunities you learned about at the Full Cycle Development Information Session, I would like you to invest at least 20 hours in your own professional development. At a minimum, I would like you to complete two of the suggested Skillport Workshops or Training regarding Effective Feedback or Leadership and/or complete the Leadership Experience Certificate (three full days).

Details:

- Send me an email detailing the activities (seminars, online learning, coaching, consulting, conferences) you have interest in participating in over the next performance cycle (due Aug 30).
- During the off-cycle reviews (talent conversations), I would like you to share what you have learned so far, how you plan to apply what you have learned, how I can help you, how it can benefit others inside and outside the department, and what results and challenges you have experienced in the application process.

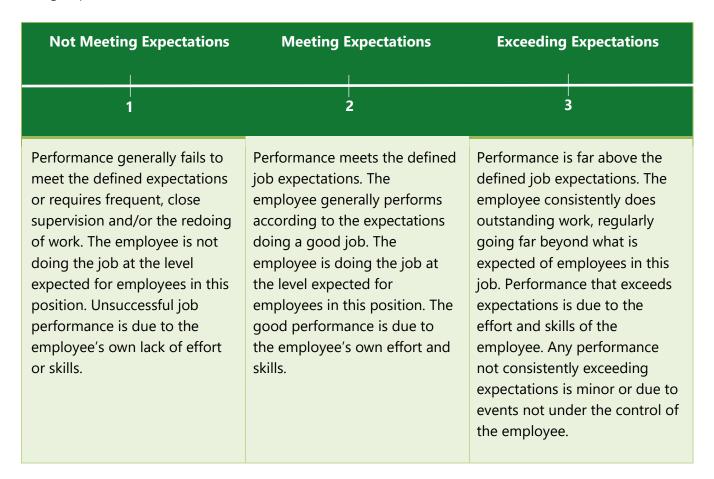
Additional Professional Development Resources



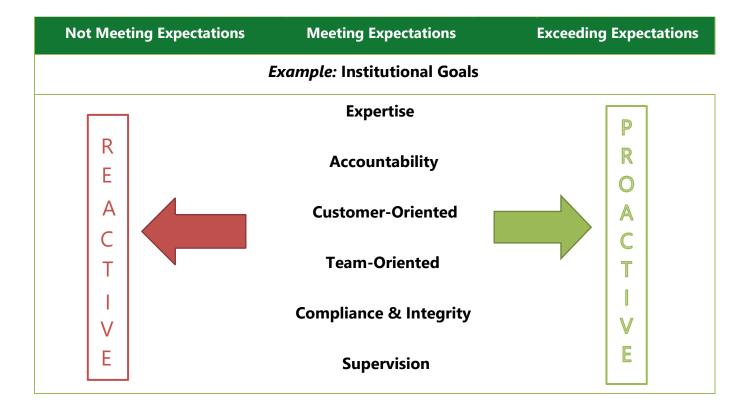
CLICK HERE to go to site!

Assigning a Score

There are three rating categories: Meeting Expectations, Exceeding Expectations, and Not Meeting Expectations. The 3-point scale was chosen to assist supervisors in better expressing where employee might fall within these three categories. The following table offers general guidelines on what each rating implies:



Another way to differentiate between not meeting, meeting, and exceeding expectations is to consider how the employee completed his or her responsibilities. An employee who is consistently proactive in achieving his or her institutional and individual goals may exceed expectations, whereas an employee who is consistently reactive may not meet expectations (see table on next page).



Final overall ratings should not be a surprise to an employee or the unit. Regular talent conversations and annual calibration sessions will ensure consistent and fair performance ratings for each employee.

Reviewer Bias

Before assigning ratings to your employee's performance, it is important to step back and consider the potential effects of reviewer bias. The following is a list of common reviewer biases to help you identify potential biases and prevent them from unfairly affecting your employee's scores.

HALO BIAS	Tendency to give favorable ratings due to strong performance in one or two areas.
HORNS BIAS	Tendency to give unfavorable ratings due to poor performance in one or two areas.
PRIMACY BIAS	Establishing a positive or negative opinion of an employee or their work early in the review period and allowing that to influence all later perceptions of the performance.
RECENCY BIAS	Allowing the employee's most recent performance level to skew the opinion of the total work for the cycle.
SPILLOVER BIAS	Continuing positive or negative ratings for an employee based on the employee's performance in previous cycles.
REFRESH BIAS	Ignoring patterns of positive or negative performance across cycles.
LENIENCY BIAS	Consistently rating employees higher than deserved.
SEVERITY BIAS	Consistently rating employees lower than deserved.
NORMATIVE BIAS	Rating employees the same and ignoring individual differences.
COMPARATIVE BIAS	Rating an employee in comparison to each other instead of evaluating based on their ability to meet the defined performance expectations.
SITUATIONAL BIAS	Tendency to upgrade or downgrade employee ratings by attributing factors outside the employee's control to the employee.
DISPOSITIONAL BIAS	Tendency to upgrade or downgrade employee ratings based on the supervisor's opinion of the employee's personality and/or character.
AFFINITY BIAS	Tendency to give higher ratings to those employees with whom the supervisor believes they have more in common.
ALIENATION BIAS	Tendency to give lower ratings to those with whom the supervisor believes they have less in common.
IDENTITY BIAS	Tendency to view and rate employee performance filtered through stereotypical assumptions about sex, gender, gender identity, gender expression, sexual orientation, race, ethnicity, national origin, religion, political affiliation, socioeconomic status, educational background, age, disability, genetic information, or veteran's status.
RELATED MISSTEPS	 Setting performance expectations too high or too low Contradicting documented performance results, including disciplinary actions Inconsistency across employees (double-standards or inattentiveness) "Padding" ratings for fear of conflict or appeal

For more tips on avoiding and preventing reviewer bias, please check out this helpful article.

Section V: Talent Conversations (Off-Cycle & Annual Review)

Performance Review Narrative

The narrative method of documenting and reviewing performance involves "writing a story" to describe the performance of an employee. Narratives need not be limited to descriptions of job behavior or abilities, but can also include plans for training and development and results of problem diagnostics and performance problem solving.

The narrative method is exceedingly flexible. It can be composed of one single general narrative or it can be structured using pre-designated categories. For example, your narrative might include categories like "Institutional Goals," "Goals & Objectives," and "Professional Development Activities," or use any categories relevant to a particular employee's work. The narrative can be structured in almost any way, with many categories or very few. You may write in paragraphs or use bullet lists. Choose the format and style that will be most useful to you and your employee.

You can use various methods for coming up with the final narrative for an employee. One method we recommend is for you and the employee to prepare for the review meeting by making notes and jotting down phrases (try this <u>self-assessment tool</u>) that describe the employee's performance over the last cycle. Those notes become the basis for the review discussion. During that discussion, you work with the employee to draft a narrative that both of you feel is accurate, fair, and useful for both of you.

What NOT To Do:

Neither you nor your employee will reap the benefits of a talent conversation if you sit in your office, write the narrative, and then stick it in front of the employee at the review meeting for his or her signature. This method doesn't give you and your employee the opportunity to work together to identify goals, solve problems, and maintain an open line of communication.

Where to use the Performance Review Narrative:

You should create a performance review narrative in the "comments" sections of NinerTalent (HRMS):

- (1) Off-Cycle Review(s) or "Talent Conversations"
- (2) Annual Appraisal

Sample Off-Cycle Review Narrative

Comments: Pat has done a tremendous job taking, action on individual goals for this year. Though we experienced an obstacle with funding, Pat was able to scale back the project in a way that would fit the new budget and still provide an elevated level of service. Pat modeled the way by continuing to keep the team focused on results and motivated towards the new direction. In addition, we are thankful for Pat's successful learning and application of the concepts from the NinerTalent Workshop as she has helped her colleagues implement the program successfully. Congratulations on experiencing small wins – they add up!

Sample Annual Appraisal Narrative

SUPERVISOR COMMENTS ON EMPLOYEE'S PERFORMANCE

Pat continues to perform outstanding work for our office. This year, along with other senior staff members, Pat spent considerable time mentoring our three newest staff members, showing a sustained willingness to explain policies and procedures, tease out options, partner on client contacts, and review documents. Colleagues trust and appreciate Pat's advice and opinions. As a result, our newest staff members have been performing quite well. Pat has made great progress on three procedural guides (two completed, one in final draft stages) and colleagues are already using them to great effect.

Pat has gone above and beyond with providing training and consultations for our office's new system, holding over a dozen small group workshops in assigned departments and performing follow-up presentations on several related topics when it became clear through consultations that other issues or needs were brewing in those areas. Pat has taken the lead in the new program training, helping to coordinate our staff's involvement in the program, and is receiving excellent feedback and glowing comments from participants.

Pat is artful in communicating and working with colleagues, supervisors, students, and other staff on campus, and can be both gentle and firm as appropriate in providing viable options to clients while making sure they are aware of their own obligations and responsibilities. Pat is committed to all parties being treated with respect and given the opportunity to be successful. This year, Pat volunteered to serve as a liaison to three other campus departments in order to facilitate our groups working better together, resulting in clearer and more consistent communication between the groups.

We hope that Pat continues to grow and serve as a positive ambassador of our office to the campus community.

Effective Talent Conversations

As an individual leader, you are in the best position to influence and develop talent – or shut it down. One of the simplest yet most effective ways to develop others: do the talent conversation right.

A talent conversation builds a relationship that allows managers to influence others toward improved performance, development and positive outcomes. Talent conversations can happen at any time. We recommend holding quarterly talent conversations (see <u>STAKES Timeline</u>), with one of the most critical moments falling during the annual performance appraisal.

Remember: a talent conversation is not done to someone but with someone. To guide the discussion, it helps to follow six steps:

- **1. Clarify the goal.** What is the purpose of the conversation? What exactly does each of us want to accomplish?
- **2. Explore the issues.** Assessing strengths, vulnerabilities, development needs and performance enhancement. Identifying motivation and career aspirations.
- 3. Identify the options. Generate ideas and opportunities for learning and improvement.
- **4. Set expectations.** What do we want to do first? Next? What are the obstacles?
- 5. Motivate. What support is needed? Are you sure the goals are meaningful?
- **6. Identify the plan.** How will we know you are on target? How will we track outcomes?

It is also important to understand who you are engaging with in a talent conversation. Managers need to be prepared to have four types of talent conversations, each focusing on a different key message:

1. The Top Talent Conversation.

The message: future investment.

Individuals who clearly meet or exceed expectations and deliver superior results are top talent. These are the individuals who are seen as the future leaders of campus. During the conversation with top talent, you should:

- Recognize the person's high-performance level and perceptions of his or her leadership abilities and potential.
- Focus on how to provide him or her with the skills and experiences needed for future roles.
- Discuss future aspirations, goals and desired development.
- Find out what motivates him or her and what you and the organization can do to ensure that the employee stays with the organization.

2. The Solid Performer Conversation

The message: maintaining or building value.

Solid performers are typically individual contributors who are valued by the organization, but could take on more responsibility. During this conversation you should:

- Recognize the person's solid performance level and accomplishments.
- Convey that he or she is appreciated and well placed, with potential to grow in his or her current position.
- Focus on how the person can improve in his or her current position, staying aware that new opportunities may arise in the next one or two years.
- Learn how you can best engage and retain this individual.

Common Talent Conversation Topics: Coaching for Success		
1. Stretch Goals	5. Strategic Planning	
2. Career/Succession Planning	6. Situational Leadership	
3. Innovation & Buy-In	7. Performance Management	
4. Process Improvement	8. Goal Setting & Achievement	

3. The Potential Performer Conversation

The message: short-term success.

Potential performers are individuals who may not have had enough time in their role to show significant results, but are expected to bring a lot to the role they are in. During this talent conversation, the focus is on ensuring a successful transition by:

- Sharing your perceptions that the person has high leadership potential.
- Identifying any performance concerns or expected challenges.
- Focus on the steps that he or she needs to take over the next three to six months, identify how you
 could provide support, and discuss how to remove or mitigate any barriers to success.

Common Talent Conversation Topics: Coaching for Improvement

- 1. Trust, Accountability, & Credibility
- 2. Interpersonal Communication
- 3. Work/Life Balance
- 4. Self-Management & Procrastination
- 5. Organization & Space Management
- 6. Emotional Intelligence
- 7. Email/Communication Etiquette
- 8. Goal Setting & Achievement

4. The Underperformer Conversation

The message: improve performance.

Underperformers are people who are not meeting expectations. The talent conversation should remain focused on the here and now, rather than future options, new tasks or additional responsibilities. During the conversation with an underperformer you should:

- Clearly identify concerns about performance and potential be clear about why his or her performance needs to be improved.
- Focus on performance issues before addressing concerns about potential.
- Concentrate on actionable next steps required for the individual to be successful in his or her role for the next three to six months.

Six Rules to Follow when **Giving Constructive Criticism:**

- 1. Tackle the problem rather than the person.
- 2. Understand the goal of offering criticism and share this with your colleague.
- 3. Focus on tackling actionable issues.
- 4. Process the issues at hand and do not make assumptions.
- 5. Empower colleagues with specific and honest feedback.
- 6. Eliminate words such as but, however, and although in your conversation.

Sample Talent Conversation Questions

Employee's Past Performance

- 1. What are the top 3 to 5 highest priorities of your job this past year?
- 2. What do you consider to be your greatest strengths and struggles this past year?
- 3. What do you consider to be your most **noteworthy efforts and accomplishments** this year?
- 4. What environmental or other factors that impacted your job this year?
- 5. What do you like **most and least** about your job? How can you make the best of the least (and the best, even better)?

Employee's Growth-Mindset Driven

- 1. What can I (as your supervisor) do to help you do your job **more effectively** in the future?
- 2. How can I assist in furthering your career growth?
- 3. What do you feel are going to be our **biggest challenges** this year?
- 4. What training, development or resources do you want/need to be successful?
- 5. What would you **like to say 12 months from now** that you currently cannot say? How can I help **support you**?
- 6. What would you like to accomplish this year? How can I help you get there?

Questions for the Supervisor:

Your Purpose & Growth-Mindset Driven Questions

- 1. What do I **expect from** my team/employee?
- 2. What do I value in employees?
- 3. What are **positive and negative actions** others can choose to take that strengthen or weaken a relationship with me?
- 4. What can my **employees expect from me**?
- 5. What do I feel are my strengths and struggles?
- 6. What areas am I working on **personally (me) and professionally** (team)?
- 7. What do I feel are going to be my/our **biggest challenges and successes** in the upcoming year?
- 8. How can we **best navigate/celebrate** these challenges and successes?

Remember, a lot of what is considered **talent management** happens in meetings and behind closed doors. Where it often succeeds or fails is in the personal interactions' managers have with their talent. This is especially true during uncertain times when you need engaged employees, and employees need good reasons to be engaged.

Delivering Feedback (SkillPort)

Overview

Giving feedback doesn't have to be terrifying, but you do need to prepare. Get your motives, your purpose, and your plan in place before you open your mouth - and know what you'll do if it doesn't go well. In this course, you'll learn how decide whether feedback is appropriate or not, where it's appropriate, and how to ensure it makes a positive contribution to the development of the individual, the team, and the organization as a whole. You'll also get some tips on how to handle situations where someone reacts badly to your feedback.

Forward Thinking and Planning

One of the key ways you can have a positive impact on your team and the organization is by operating more as a "Coach" than a "Manager". A study conducted by Bersin & Associates showed that organizations with senior leaders who coach effectively and frequently improve their business results by 21 percent as compared to those who never coach.

Shifting from Supervisor to Coach	
What it is NOT	What it IS
 It is <u>not</u> therapy! It does <u>not</u> focus on the past It is <u>not</u> about competition against others 	 Deals with the future Creates a future in keeping with a person's vision and goals Includes teamwork, going for the goal and being your best Focuses on strengthening skills and unlocking one's potential

The Role of a Coach	
Who is the COACH?	Who is the CLIENT?
Supervisor (You!)HR Partner	Anyone looking or needing to make improvements in their performance.
Supervisor, manager or colleague with proven track record of effective coaching	Anyone looking to develop professionally.Anyone needing to talk through a specific
Professional coach outside the organization	situation at work.

There are numerous advantages for supervisors who try to coach their employees, including the following four value-added skills:

- 1. *Employee Motivation*: Sharing the intent and purpose behind the coaching process—i.e. accomplishments, growth, strategic planning.
- 2. **Leadership:** Encouraging employees to complete a **self-assessment** so conversations becomes a **meaningful two-way discussion** and spend more time looking to the future.
- 3. **Strategic Planning:** Translating vision into realistic business strategies and goals/objectives.
- 4. **Change Management:** Listening to employee's point of view and asking questions that gain insight and data to assess where they need support, improved processes, added resources.

Support Services & Resources

Individual Support

Including:

- Review performance narratives
- Help develop SMARTER goals
- Identify learning and growth opportunities for the Professional Development Activities
- Provide talent conversation coaching

Team Collaboration

Including:

- Conduct info sessions for large departments
- Provide calibration meeting consulting

Email nt-stakes@charlotte.edu to request any of the above individual or team services.

Workshops & Programs

Goal-Setting Workshops

- Examine, discuss, and create sample goals for employees
- Uncover project possibilities that top performers and rising stars might consider embracing order to achieve "exceeds expectations" performance status
- Collaborate and discuss possible goals that potentially motivate underperformers to rise to "meeting expectations" status

Delivering Feedback (SkillPort)

Overview

Giving feedback doesn't have to be terrifying, but you do need to prepare. Get your motives, your purpose, and your plan in place before you open your mouth - and know what you'll do if it doesn't go well. In this course, you'll learn how decide whether feedback is appropriate or not, where it's appropriate, and how to ensure it makes a positive contribution to the development of the individual, the team, and the organization as a whole. You'll also get some tips on how to handle situations where someone reacts badly to your feedback.



LEAD Program, The Leadership Experience, and Leading at the Speed of Trust

Find these programs and more in the Learning & Organizational Development Training Catalog

Contact Us

Please email our official STAKES email address at nt-stakes@charlotte.edu for assistance. You may also contact the following HR staff for assistance.

Cherifa Ouedraogo

HR Consultant for Performance Management couedrao@charlotte.edu

Ext. 70660

Tiffani McCain

Director of Position & Performance Management tmccain2@charlotte.edu
Ext. 71433

